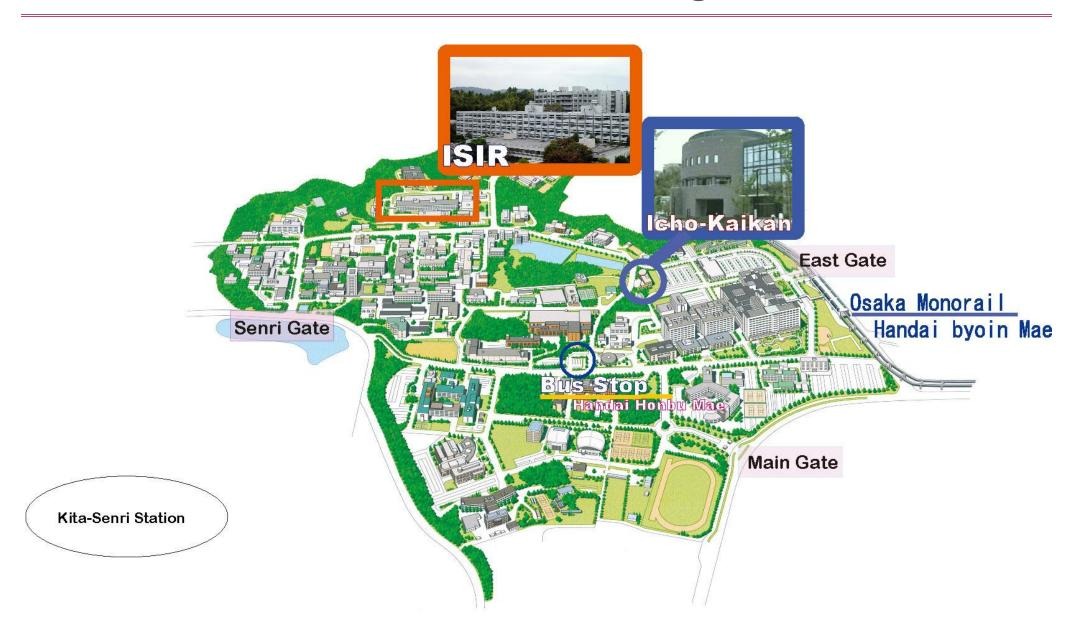
Icho-Kaikan Surroundings



Access Information

Access from the nearest terminal

From Kansai International Airport

Recommended route:

Take "Nankai Express train Rapi:t" or "Nankai Airport Express" to "Namba" (approx. 40 min).

At Namba, transfer to subway "Mido-suji Line" bound for "Senri-chuo".

At Senri-chuo, transfer to "Osaka monorail" bound for "Kadoma-shi".

Change at "Banpaku-Kinen-Koen" for "Saito-nishi" and get off at "Handai-Byoin-Mae".

Another route:

Take "JR Airport Express Haruka" to "Shin-Osaka" (approx. 50 min).

At Shin-Osaka, transfer to subway "Mido-suji Line" bound for "Senri-chuo".

At Senri-chuo, transfer to "Osaka monorail" bound for "Kadoma-shi".

"Change at "Banpaku-Kinen-Koen" for "Saito-nishi" and get off at "Handai-Byoin-Mae".

From Osaka International Airport (Itami Airport, mostly domestic flights):

Take Osaka Monorail bound for "Kadoma-shi" and change at "Banpaku-Kinen-Koen" for "Saito-nishi", and get off at "Handai-Byoin-Mae" station.

Access from the nearest station

By Train

25 min. walk east from Kita-Senri Station on the Hankyu Senri Line.

By Monorail

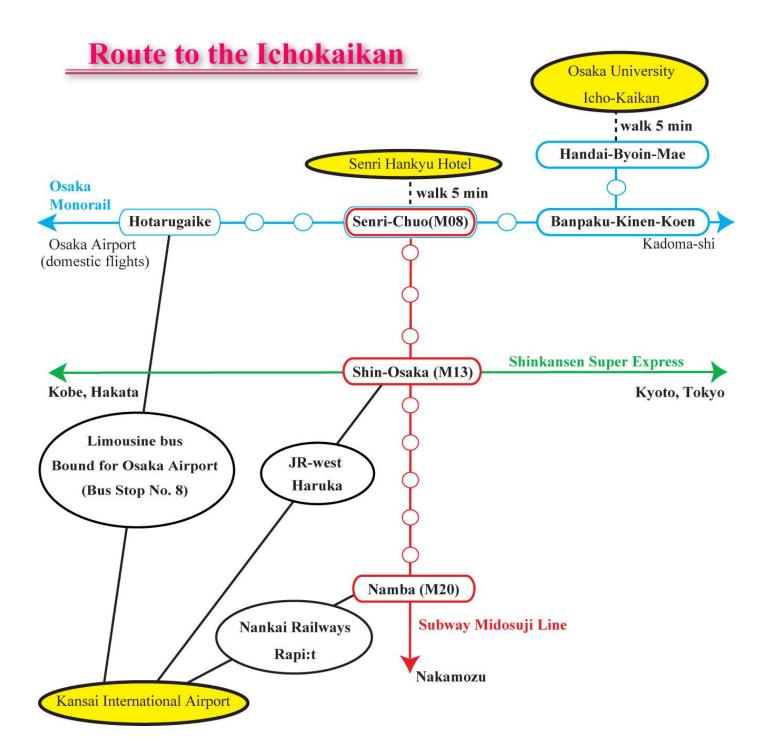
5 min. walk from Handai-Byoin-Mae Station on the Osaka Monorail.

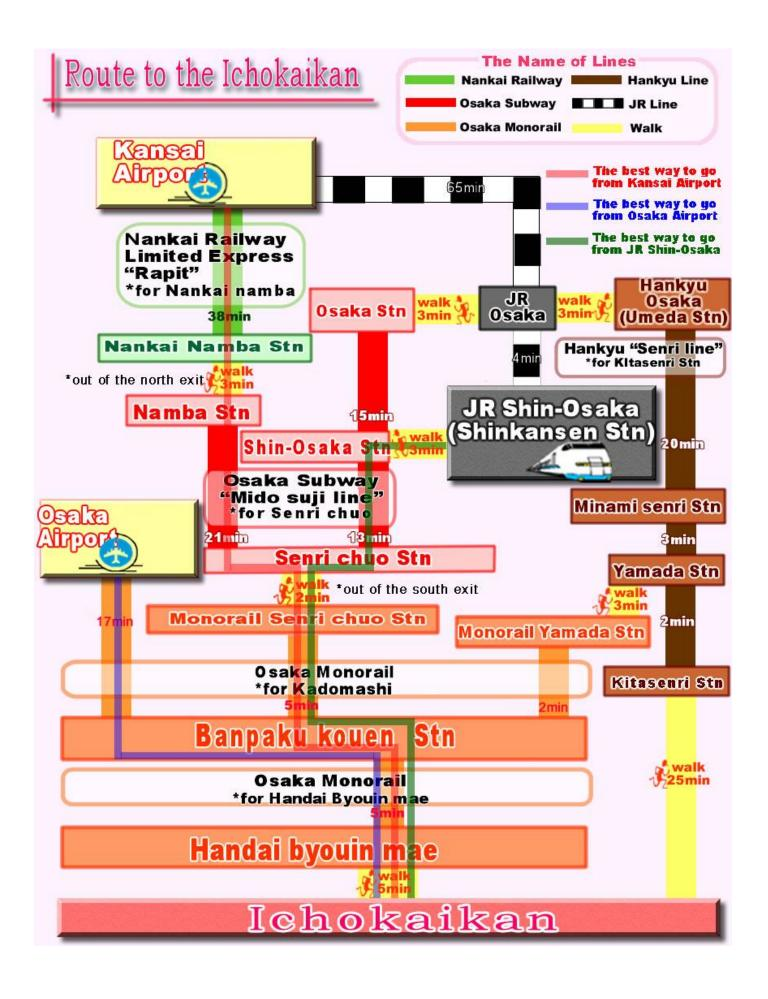
By Hankyu Bus

Get on the bus bound for "Handai Honbu Mae" or "Ibaraki Mihogaoka" from Senri-Chuo Station. Get off at Handai-Honbu-Mae, walk 5 min. from the bus stop.

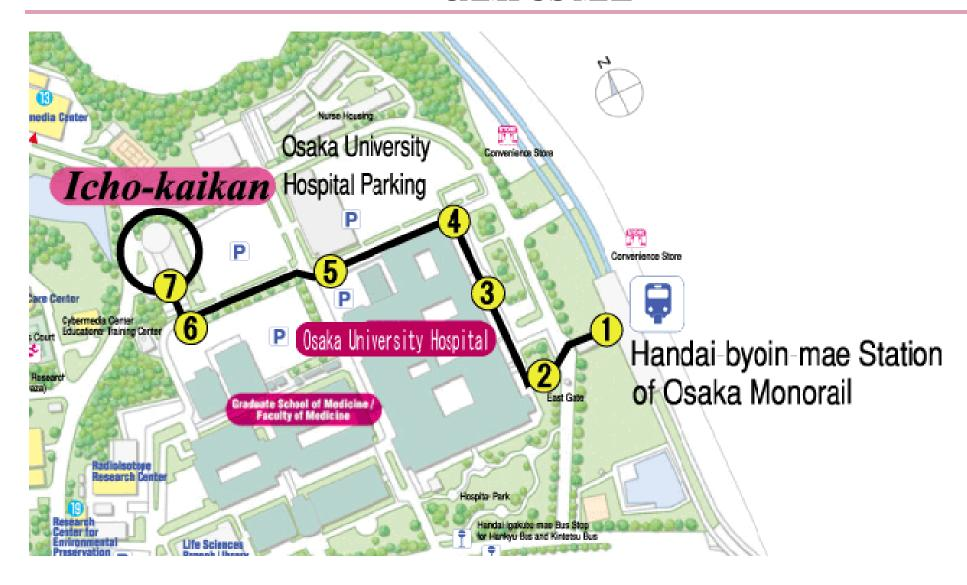
By Kintetsu Bus

Get on the bus bound for "Handai Honbu Mae" from Hankyu Ibarakishi Station (via JR Ibaraki Station) Get off at Handai-Honbu-Mae, walk 5 min. from the bus stop.





CAMPUS MAP





①Please go out of the exit, advance straight, and cross at the crosswalk in front of the bus stop.



②Please turn the T junction right.



③Please go on ahead of the entrance of Osaka University Hospital.



4 Please turn left.



⑤Please go straight along this road.



⑥You'll see the Icho-Kaikan building, then turn right.



7)This is the second floor entrance of the Icho-Kaikan.